FORM MS-2111-7/99 REPLACES FORM MS-2111-5/97 FILE IN SECT. 2 OF SERVICE MANUAL

#### 138400 to 138499

## Illustrated Parts List Model Series 138400 to 138499

TYPE NUMBERS 0035, 0038, 0042, 0047, 0084, 0120, 0131, 0132, 0133, 0144, 0145, 0155, 0159, 0284.

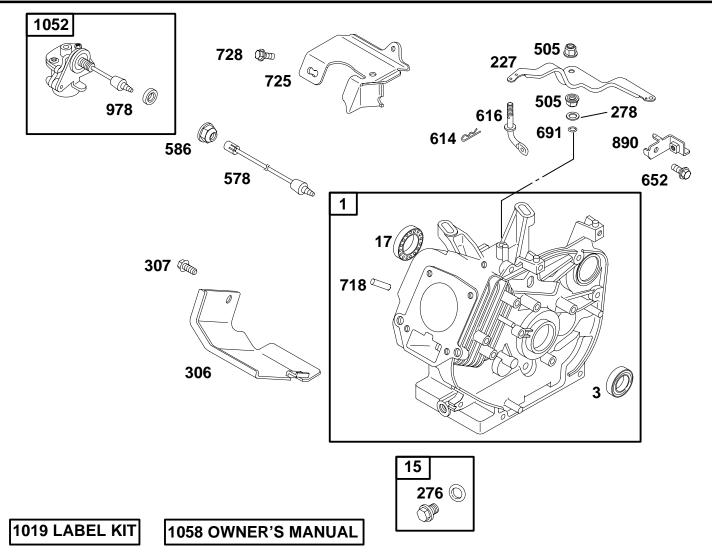
# TO FIND THE CORRECT NUMBER OF THE PART YOU NEED: FOLLOW THE INSTRUCTIONS BELOW

- A. Refer to Engine Model, Type and Code Number that is stamped on the blower housing of engine. Engine type numbers such as 0123 01 are listed only as 0123 in most instances. The two digits (01 or 02, etc.) to the right of the space may be required for more accurate parts identification in some instances. Select the Illustrated Parts List covering the correct Model Series and Type Number.
- B. Refer to the Illustrations and compare the original part with Illustration. The number next to the illustration is the Reference Number. Assemblies include all parts shown in frames. All parts shown in assembly frames having individual reference numbers can be purchased separately.
- C. After the Reference Number has been identified, refer to the Numerical text, where Reference and Primary Part Number are listed. THE PRIMARY PART IS USED ON ALL TYPE NUMBERS EXCEPT THOSE TYPE NUMBERS UNDER "NOTE."
- D. If a "Note" appears below the Primary Part Number, it means that this part differs from the Primary Part for certain types. If your Type number is listed under "Note," order the part referred to at the "Note."
- E. If your Engine Type Number does not appear after any part number listed under "Note," use the Primary Part Number.
- F. For Engine Type Numbers not covered by this book, check other Parts Lists having the same engine model or contact your source of supply.

BRIGGS & STRATTON ®

PRINTED IN U.S.A.

COPYRIGHT by BRIGGS & STRATTON CORPORATION All rights reserved. No part of this material may be reproduced or transmitted, in any form or by any means, electronic or mechanical, including photocopying, recording or by any information storage and retrieval system, without permission in writing from Briggs & Stratton Corporation.

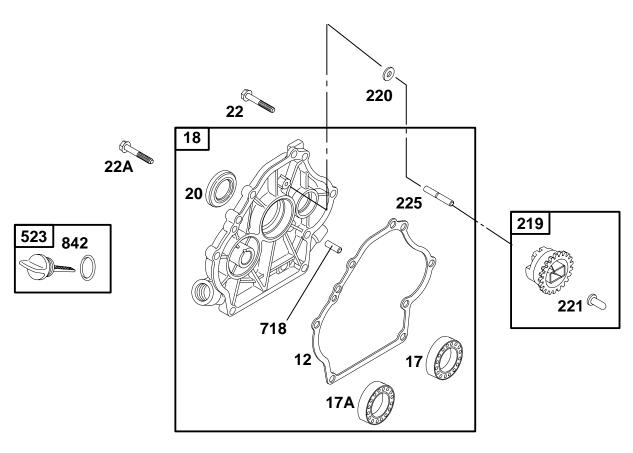


| REF.<br>NO.          | PART<br>NO.           | DESCRIPTION    | REF.<br>NO.  | PART<br>NO.  | DESCRIPTION   | REF.<br>NO.  | PART<br>NO.   | DESCRIPTION  |
|----------------------|-----------------------|----------------|--|--|---|--|---|--|
| 3<br>15<br>17<br>227 | <b>★710000</b> 715000 | (Magneto Side) | 276<br>278<br>306<br>307<br>505<br>578<br>586<br>614<br>616<br>652 | 710058<br>710063<br>710023<br>710059<br>710308<br>710090<br>710056<br>710636 | Screw (Cylinder Shield) Nut (Governor Control Lever) Wire Assembly Nut (Oil Sensor) Pin-Retainer Crank-Governor | 691<br>718<br>725<br>728<br>890<br>978<br>1019<br>1052<br>1058 | 710005<br>710102<br>710023<br>715136<br>*710091<br>715031<br>715353 | Governor Shaft Seal Pin–Locating Shield–Heat Screw (Heat Shield) Support Bracket Oil Gard® Gasket Label Kit Oil Sensor Owner's Manual (Used After Code Date 97063000).  Note 273126 Owner's Manual (Used Before Code Date 97070100). |

Included in Carburetor Overhaul Kit–Ref. No. 121.
 Included in Engine Gasket Set–Ref. No. 358.

Assemblies include all parts shown in frames. 2111-2

 $<sup>\</sup>blacklozenge$  Included in Carburetor Gasket Set–Ref. No. 977.  $\Delta$  Included in Valve Gasket Set–Ref. No. 1095.



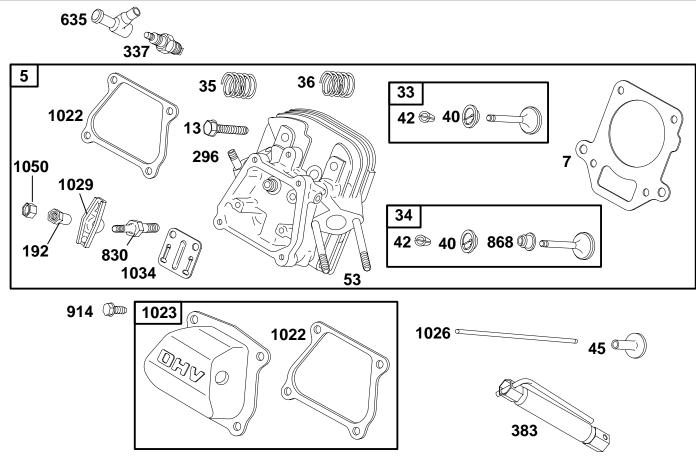
| REF.<br>NO.     | PART<br>NO. | DESCRIPTION  | REF.<br>NO.      | PART<br>NO.                | DESCRIPTION   | REF.<br>NO.              | PART<br>NO.      | DESCRIPTION  |
|-----------------|-------------|--|------------------|----------------------------|---|--------------------------|------------------|--|
| 12<br>17<br>17A |             | Crankcase Gasket Ball Bearing Ball Bearing Used on Model Series 138462.                                    | 20               | <b>★710215</b>             | Oil Seal<br>(PTO Side)<br>— Note — *710788 Oil Seal<br>(PTO Side) | 220<br>221<br>225<br>523 | 710027<br>710028 | Washer<br>(Governor Gear)<br>Governor Cup<br>Governor Gear Shaft<br>Dipstick |
| 18              | 715463      | Crankcase Cover  Note  715597 Crankcase Cover Used on Model Series 138462. Include(s): 710790 Ball Bearing | 22<br>22A<br>219 | 710032<br>710306<br>715341 | Used on Model Series<br>138462.<br>Screw<br>(Crankcase Cover)     | 718<br>842               | 710005           | Pin–Locating Dipstick/Tube Seal  |

Included in Carburetor Overhaul Kit–Ref. No. 121.
 Included in Engine Gasket Set–Ref. No. 358.

2111-3

Assemblies include all parts shown in frames. 3

 <sup>◆</sup> Included in Carburetor Gasket Set–Ref. No. 977.
 ∆ Included in Valve Gasket Set–Ref. No. 1095.



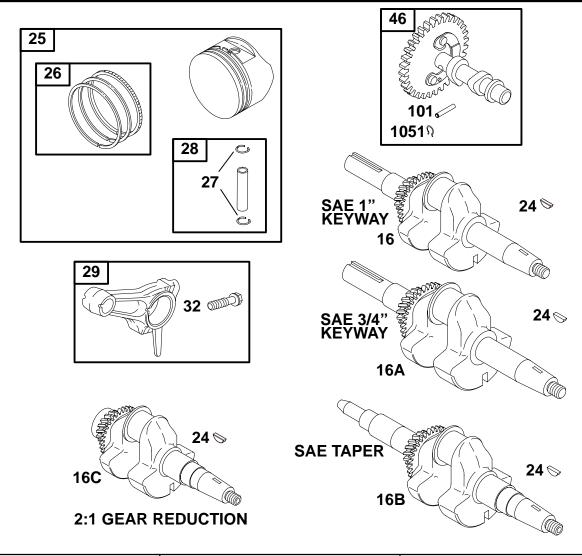
| REF.<br>NO.  | PART<br>NO. | DESCRIPTION                        | REF.<br>NO. | PART<br>NO.      | DESCRIPTION                          | REF.<br>NO.  | PART<br>NO. | DESCRIPTION                               |
|--------------|-------------|------------------------------------|-------------|------------------|--------------------------------------|--------------|-------------|---|
| 5<br>7<br>13 |             | Cylinder Head Cylinder Head Gasket | 45<br>53    | 710008<br>710148 | Valve Tappet<br>Stud<br>(Carburetor) | 868<br>914   |             | Valve Seal<br>Screw<br>(Rocker Arm Cover) |
| 33           |             | (Cylinder Head)<br>Exhaust Valve   | 192<br>296  | 710015<br>710099 | Rocker Arm Adjuster                  | 1022<br>1023 |             | Gasket–Rocker Cover<br>Rocker Arm Cover   |
| 34<br>35     |             | Intake Valve<br>Valve Spring       | 337         |                  | (Exhaust Muffler)<br>Spark Plug      | 1026<br>1029 |             | Push Rod<br>Rocker Arm                    |
| 36           |             | (Intake)                           | 383<br>635  | 19374            | Wrench-Spark Plug<br>Spark Plug Boot | 1034<br>1050 |             | Push Rod Guide<br>Nut                     |
| 40           |             | (Exhaust)<br>Valve Retainer        | 830         | 710016           |                                      |              |             | (Rocker Arm)                              |
| 42           | 715130      | Valve Keeper                       |             |                  |                                      |              |             |   |
|              |             |                                    |             |                  |                                      |              |             |   |
|              |             |                                    |             |                  |                                      |              |             |   |
|              |             |                                    |             |                  |                                      |              |             |   |
|              |             |                                    |             |                  |                                      |              |             |   |
|              |             |                                    |             |                  |                                      |              |             |   |
|              |             |                                    |             |                  |                                      |              |             |   |

Included in Carburetor Overhaul Kit–Ref. No. 121.
 Included in Engine Gasket Set–Ref. No. 358.

2111-4

Assemblies include all parts shown in frames.

 <sup>◆</sup> Included in Carburetor Gasket Set–Ref. No. 977.
 ∆ Included in Valve Gasket Set–Ref. No. 1095.



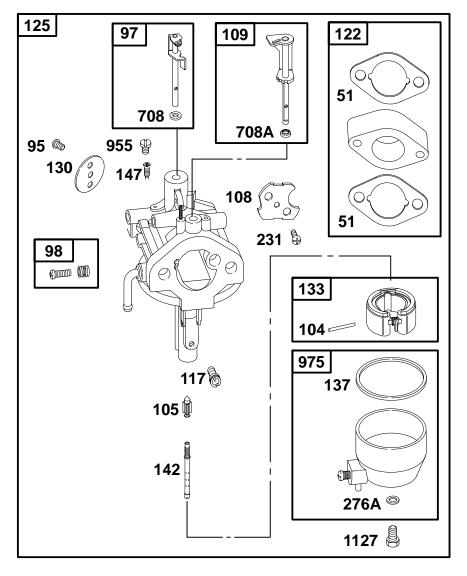
| REF.<br>NO. | PART<br>NO. | DESCRIPTION  | REF.<br>NO. | PART<br>NO.      | DESCRIPTION   | REF.<br>NO. | PART<br>NO.      | DESCRIPTION  |
|-------------|-------------|--|-------------|------------------|---|-------------|------------------|--|
| 16          | 715426      | Crankshaft Used on Type No(s). 0035, 0084, 0120, 0133, 0155, 0159, 0284. | 25          | 715594           | Piston Assembly<br>(Standard)<br>715596 Piston<br>Assembly<br>(.010 O.S.) | 29          | 715427           | Connecting Rod<br>(Standard)<br>715502 Connecting<br>Rod<br>(.020 Undersize) |
| 16A         | 715499      | Crankshaft Used on Type No(s). 0047.                                     |             |                  | <b>715595</b> Piston<br>Assembly<br>(.020 O.S.)                           | 32<br>46    | 710095<br>715451 | ,  |
| 16B         | 715469      | Crankshaft Used on Type No(s). 0038, 0042.                               | 26          | 715452           | '   | 40          | 710401           | Note ——— 715606 Camshaft Used on Model Series                                |
| 16C         | 715592      | Crankshaft<br>Used on Model Series<br>138462.                            |             |                  | (.010 O.S.)<br><b>715454</b> Ring Set<br>(.020 O.S.)                      | 101         | 710616           | 138462.<br>Shaft Pin <b>Note</b>   |
| 24          | 710037      | Flywheel Key   | 27<br>28    | 710040<br>715455 | Piston Pin Lock<br>Piston Pin   |             |                  | <b>710340</b> Shaft Pin Used on Model Series 138462.                         |
|             |             |  |             |                  |   | 1051        | 710039           | Ring-Retaining   |

Included in Carburetor Overhaul Kit–Ref. No. 121.
 Included in Engine Gasket Set–Ref. No. 358.

2111-5

Assemblies include all parts shown in frames.

 <sup>◆</sup> Included in Carburetor Gasket Set–Ref. No. 977.
 ∆ Included in Valve Gasket Set–Ref. No. 1095.

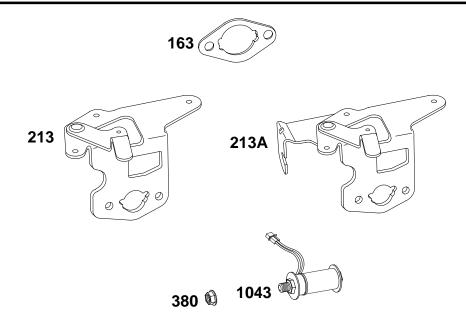


| REF.<br>NO.             | PART<br>NO.                  | DESCRIPTION  | REF.<br>NO.       | PART<br>NO.      | DESCRIPTION  | REF.<br>NO.        | PART<br>NO. | DESCRIPTION  |
|-------------------------|------------------------------|--|-------------------|------------------|--|--------------------|-------------|--|
| 51*<br>95               | 710672                       | Intake Gasket<br>Screw<br>(Throttle Valve)<br>Throttle Shaft           | 122<br>125        | 715034<br>715473 | Carburetor Spacer Carburetor  Note 715529 Carburetor               | 276A<br>708        | ••          | Sealing Washer<br>(Sold in Kit Only)<br>Dust Seal  |
|                         |                              | 715685 Throttle Shaft Used on Type No(s). 0042.                        | 130<br>133        | 710671<br>715477 | Used on Type No(s).<br>0042.<br>Throttle Valve<br>Carburetor Float | 708A               | •           | (Throttle Shaft,<br>Sold in Kit Only)<br>Dust Seal<br>(Choke Shaft,<br>Sold in Kit Only) |
| 98<br>104<br>105<br>108 | ●710663<br>●710661<br>710674 | Idle Speed Kit<br>Float Hinge Pin<br>Float Needle Valve<br>Choke Valve | 137<br>142<br>147 | ●710664          |  | 955<br>975<br>1127 |             |  |
| 109<br>117              |                              | Choke Shaft Main Jet  Note  710719 Main Jet (High Altitude)            | 231               | 710672           | 710720 Pilot Jet (High Altitude) Screw (Choke Valve)               |                    |             | (Float Bowl Mounting)  |

Included in Carburetor Overhaul Kit–Ref. No. 121.
 Included in Engine Gasket Set–Ref. No. 358.

Assemblies include all parts shown in frames.

 <sup>◆</sup> Included in Carburetor Gasket Set–Ref. No. 977.
 ∆ Included in Valve Gasket Set–Ref. No. 1095.



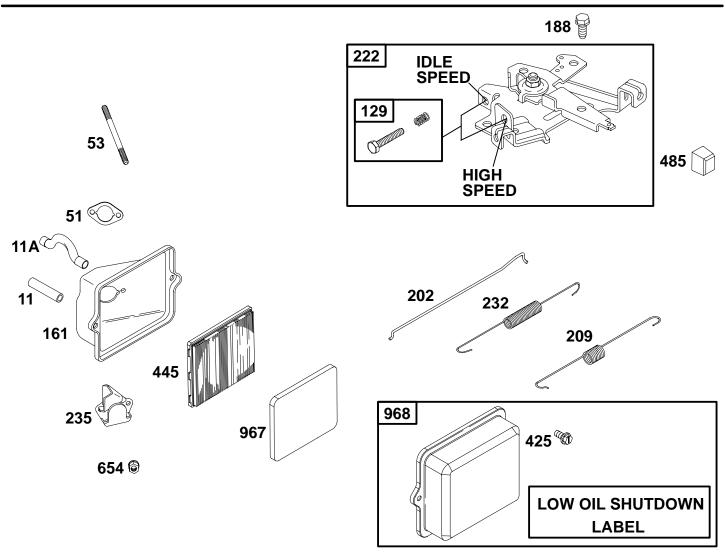
| REF.<br>NO. | PART<br>NO. | DESCRIPTION                                 | REF.<br>NO. | PART<br>NO. | DESCRIPTION   | REF.<br>NO. | PART<br>NO.      | DESCRIPTION                               |
|-------------|-------------|---|-------------|-------------|---|-------------|------------------|---|
|             |             | Air Cleaner Gasket<br>Choke Control Bracket | 213A        | 710731      | Choke Control Bracket<br>Used on Type No(s).<br>0042. | 380<br>1043 | 710081<br>692955 | Nut<br>(Electro Magnet)<br>Electro Magnet |
|             |             |   |             |             |   |             |                  |   |
|             |             |   |             |             |   |             |                  |   |
|             |             |   |             |             |   |             |                  |   |
|             |             |   |             |             |   |             |                  |   |
|             |             |   |             |             |   |             |                  |   |
|             |             |   |             |             |   |             |                  |   |
|             |             |   |             |             |   |             |                  |   |

Included in Carburetor Overhaul Kit–Ref. No. 121.
 Included in Engine Gasket Set–Ref. No. 358.

2111-7

Assemblies include all parts shown in frames. 7

 <sup>◆</sup> Included in Carburetor Gasket Set–Ref. No. 977.
 ∆ Included in Valve Gasket Set–Ref. No. 1095.

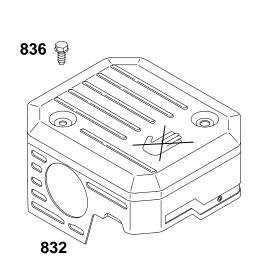


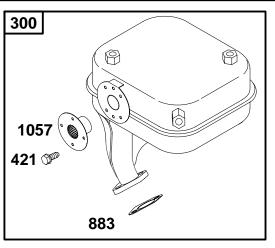
| REF.<br>NO.                     | PART<br>NO.                 | DESCRIPTION   | REF.<br>NO.              | PART<br>NO.                          | DESCRIPTION  | REF.<br>NO.  | PART<br>NO.  | DESCRIPTION   |
|---------------------------------|-----------------------------|---|--------------------------|--------------------------------------|--|--|--|---|
| 11<br>11A<br>51*•∆<br>53<br>129 | 710450<br>•710060<br>710148 | Breather Tube Breather Tube Used on Type No(s). 0042. Intake Gasket Stud (Carburetor) Governor Speed Screw (High and Idle Speed Adjustment) ——Note 715170 Governor Speed Screw (High and Idle Speed Adjustment) Used on Type No(s). 0038, 0042, 0132. | 161<br>188<br>202<br>209 | 710521<br>710057<br>710637<br>710702 | Air Cleaner Base Screw (Control Bracket) Mechanical Governor Link Governor Spring Note 710703 Governor Spring Used on Type No(s). 0042, 0131, 0132. 710704 Governor Spring Used on Type No(s). 0038. | 232<br>235<br>425<br>445<br>485<br>654<br>967<br>968 | 710638<br>710522<br>694515<br>491588<br>280715<br>710068<br>491435 | (Air Cleaner Cover) Filter–Air Cleaner Cartridge Control Knob |

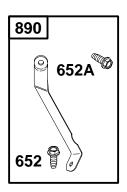
Included in Carburetor Overhaul Kit–Ref. No. 121.
 Included in Engine Gasket Set–Ref. No. 358.

Assemblies include all parts shown in frames. 2111-8

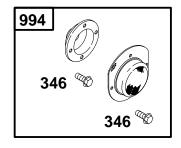
 <sup>◆</sup> Included in Carburetor Gasket Set–Ref. No. 977.
 ∆ Included in Valve Gasket Set–Ref. No. 1095.

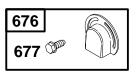












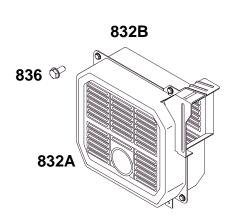
| REF.<br>NO. | PART<br>NO. | DESCRIPTION           | REF.<br>NO. | PART<br>NO. | DESCRIPTION         | REF.<br>NO. | PART<br>NO. | DESCRIPTION     |
|-------------|-------------|-----------------------|-------------|-------------|---------------------|-------------|-------------|-----------------|
| 296         | 710099      |                       | 652         | 710248      |                     | 832         |             | Guard-Muffler   |
|             |             | (Exhaust Muffler)     |             |             | (Support Bracket)   | 836         | 710074      |                 |
| 298         | 710090      | Muffler/Elbow Locknut | 652A        | 710057      |                     |             |             | (Muffler Guard) |
| 300         |             | Muffler–Exhaust       | .=.         | = . =       | (Support Bracket)   |             |             | Gasket–Exhaust  |
| 346         | 93705       | Screw                 | 676         | 715230      |                     | 890         |             | Support Bracket |
|             |             | (Spark Arrester)      | 677         | 93705       |                     | 994         |             | Spark Arrester  |
| 421         | 710307      | Screw                 |             |             | (Muffler Deflector) | 1057        | 710329      | Outlet Screen   |
|             |             | (Outlet Screen)       |             |             |                     |             |             |                 |
|             |             |                       |             |             |                     |             |             |                 |
|             |             |                       |             |             |                     |             |             |                 |
|             |             |                       |             |             |                     |             |             |                 |
|             |             |                       |             |             |                     |             |             |                 |
|             |             |                       |             |             |                     |             |             |                 |
|             |             |                       |             |             |                     |             |             |                 |
|             |             |                       |             |             |                     |             |             |                 |
|             |             |                       |             |             |                     |             |             |                 |
|             |             |                       |             |             |                     |             |             |                 |

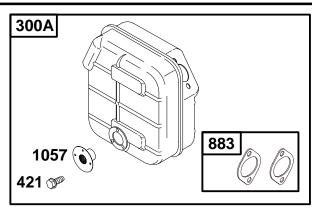
Included in Carburetor Overhaul Kit–Ref. No. 121.
 Included in Engine Gasket Set–Ref. No. 358.

2111-9

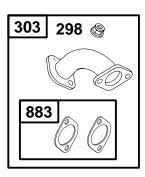
Assemblies include all parts shown in frames.

 $<sup>\</sup>blacklozenge$  Included in Carburetor Gasket Set–Ref. No. 977.  $\vartriangle$  Included in Valve Gasket Set–Ref. No. 1095.





NOTE: This muffler is intended for replacement purposes only and is not to be used for retrofitting to engines with different exhaust systems.

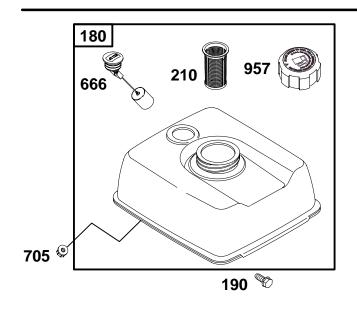


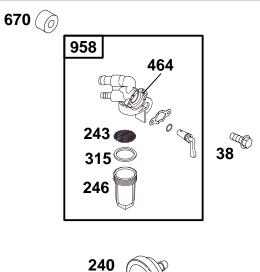
| REF.<br>NO. | PART<br>NO.      | DESCRIPTION   | REF.<br>NO. | PART<br>NO.          | DESCRIPTION   | REF.<br>NO. | PART<br>NO.             | DESCRIPTION                               |
|-------------|------------------|---|-------------|----------------------|---|-------------|-------------------------|---|
|             | 710090<br>715602 | Muffler/Elbow Locknut<br>Muffler-Exhaust<br>(Low Mount)<br>Exhaust Elbow<br>(Low Mount) |             | NO.<br><b>710793</b> | Guard-Muffler<br>(Low Mount, Front)<br>Guard-Muffler<br>(Low Mount, Rear) | NO.         | NO.<br>∆ <b>★710082</b> | DESCRIPTION  Gasket–Exhaust Outlet Screen |
|             |                  |   |             |                      |   |             |                         |   |

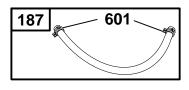
Included in Carburetor Overhaul Kit–Ref. No. 121.
 Included in Engine Gasket Set–Ref. No. 358.

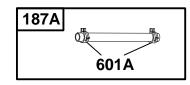
2111-10

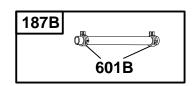
 <sup>◆</sup> Included in Carburetor Gasket Set–Ref. No. 977.
 ∆ Included in Valve Gasket Set–Ref. No. 1095.











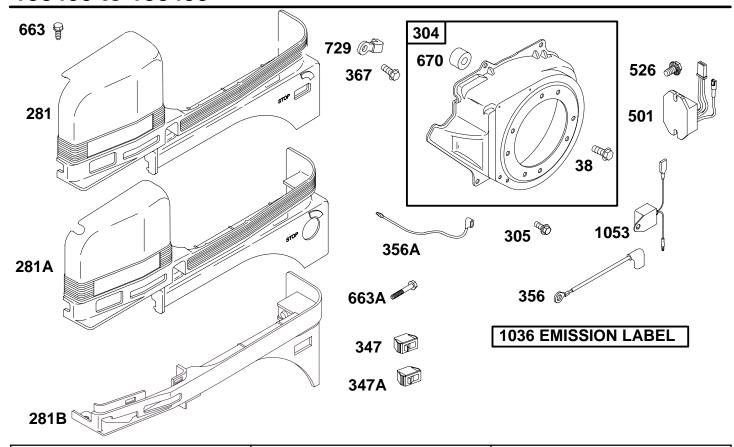
| REI<br>NO |          | DESCRIPTION                  | REF.<br>NO. | PART<br>NO. | DESCRIPTION            | REF.<br>NO. | PART<br>NO.    | DESCRIPTION           |
|-----------|----------|------------------------------|-------------|-------------|------------------------|-------------|----------------|-----------------------|
| 38        | B 710160 | Screw                        | 187A        | 715126      | Fuel Line              | 243         | 710071         | Screen-Filter         |
|           |          | (Fuel Shut-Off Valve)        |             |             | (4mm ID)               | 246         | 710070         | Bowl-Filter           |
| 180       | 0 715431 |                              |             |             | (Shut Off Valve To     | 315         | <b>★710072</b> | O-Ring Seal           |
|           |          | Note                         |             |             | Carburetor)            |             |                | (Filter Bowl)         |
|           |          | 715663 Fuel Tank             |             |             | (Cut to Required       | 464         | <b>★710069</b> | O-Ring Seal           |
|           |          | Used on Type No(s).<br>0159. |             |             | Length)                |             |                | (Fuel Shut-Off Valve) |
|           |          | 715691 Fuel Tank             | 187B        | 298049      | Fuel Line              | 601         | 710067         | Clamp-Hose            |
|           |          | Used on Type No(s).          |             |             | (0.25 in. ID)          | 601A        |                | Clamp-Hose            |
|           |          | 0120, 0144.                  |             |             | (Carburetor To Filter) | 601B        |                | Clamp-Hose            |
| 187       | 7 715125 | •                            |             |             | (Cut to Required       | 666         | 710066         | Gauge-Fuel            |
|           |          | (8mm ID)                     |             |             | Length)                | 670         | 710159         | Spacer-Fuel Tank      |
|           |          | Fuel Tank To Shut Off        | 190         | 710023      | Screw                  | 705         | 710068         | Nut                   |
|           |          | Valve)                       |             |             | (Fuel Tank)            |             |                | (Fuel Tank)           |
|           |          | (Cut to Required             | 210         | 710065      | Strainer-Fuel          | 957         | 710490         | Fuel Tank Cap         |
|           |          | Length)                      | 240         | 298090      | Fuel Filter            | 958         | 715027         | Fuel Shut-Off Valve   |
|           |          |                              |             |             |                        |             |                |                       |
|           |          |                              |             |             |                        |             |                |                       |
|           |          |                              |             |             |                        |             |                |                       |
|           |          |                              |             |             |                        |             |                |                       |
|           |          |                              |             |             |                        |             |                |                       |
|           |          |                              |             |             |                        |             |                |                       |
|           |          |                              |             |             |                        |             |                |                       |
|           |          |                              |             |             |                        |             |                |                       |
|           |          |                              |             |             |                        |             |                |                       |
|           |          |                              |             |             |                        |             |                |                       |
|           |          |                              |             |             |                        |             |                |                       |
|           |          |                              |             |             |                        |             |                |                       |

Included in Carburetor Overhaul Kit–Ref. No. 121.
 Included in Engine Gasket Set–Ref. No. 358.

2111-11

Assemblies include all parts shown in frames. 11

 <sup>◆</sup> Included in Carburetor Gasket Set–Ref. No. 977.
 ∆ Included in Valve Gasket Set–Ref. No. 1095.

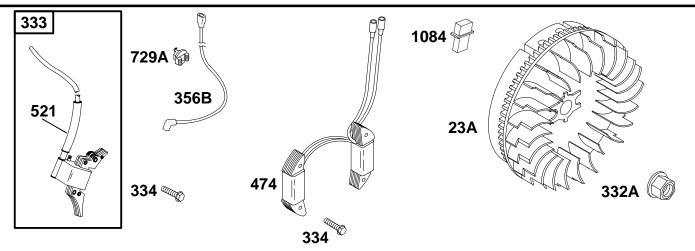


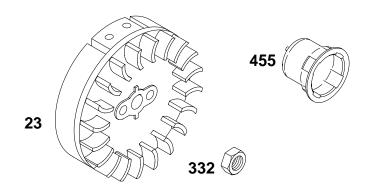
| REF.<br>NO. | PART<br>NO. | DESCRIPTION                         | REF.<br>NO.  | PART<br>NO. | DESCRIPTION                      | REF.<br>NO. | PART<br>NO. | DESCRIPTION                   |
|-------------|-------------|-------------------------------------|--------------|-------------|----------------------------------|-------------|-------------|-------------------------------|
| 38          | 710160      |                                     | 304          | 715465      | Housing-Blower                   | 367         | 710023      |                               |
| 281         | 710646      | (Fuel Shut-Off Valve) Control Panel |              |             | 715466 Housing-                  | 501         | 394890      | (Wire Clip)<br>Regulator      |
| -0.         |             | Used on Type No(s).                 |              |             | Blower                           |             | 00.000      | Used on Type No(s).           |
|             |             | 0035, 0038, 0047,                   |              |             | Used on Type No(s).              |             |             | 0284.                         |
|             |             | 0120, 0131, 0132,                   |              |             | 0084, 0155.                      | 526         | 710057      |                               |
|             |             | 0133, 0144, 0145,<br>0159.          |              |             | <b>715599</b> Housing–<br>Blower | 663         | 710234      | (Regulator Mounting)          |
| 281A        | 710647      | Control Panel                       |              |             | Used on Model Series             | 000         | 710254      | (Control Panel)               |
|             |             | Used on Type No(s).                 |              |             | 138462.                          | 663A        | 710095      | ,                             |
| 0045        |             | 0084, 0155, 0284.                   |              |             | <b>715688</b> Housing–           |             |             | (Control Panel)               |
| 281B        | 710733      | Control Panel Used on Type No(s).   |              |             | Blower<br>Used on Type No(s).    | 670<br>729  |             | Spacer-Fuel Tank<br>Wire Clip |
|             |             | 0042.                               |              |             | 0284.                            | 1036        |             | Emission Label                |
|             |             |                                     | 305          | 710023      |                                  |             |             | (Used After Code Date         |
|             |             |                                     |              |             | (Blower Housing)                 |             |             | 98123100).                    |
|             |             |                                     | 347          | 493521      | Switch–Rocker                    |             |             | Note                          |
|             |             |                                     | 347A         | 495098      | (Without Lamp)<br>Switch–Rocker  |             |             | <b>499350</b> Emission Label  |
|             |             |                                     | <b>3</b> 717 | 433030      | (With Lamp)                      |             |             | (Used Before Code             |
|             |             |                                     | 356          | 710120      | Wire-Stop                        |             |             | Date 99010100).               |
|             |             |                                     | 356A         | 710087      | Wire-Stop                        | 1053        | 710305      | Oil Gard® Module              |
|             |             |                                     |              |             |                                  |             |             |                               |
|             |             |                                     |              |             |                                  |             |             |                               |
|             |             |                                     |              |             |                                  |             |             |                               |
|             |             |                                     |              |             |                                  |             |             |                               |
|             |             |                                     |              |             |                                  |             |             |                               |

Included in Carburetor Overhaul Kit–Ref. No. 121.
 Included in Engine Gasket Set–Ref. No. 358.

2111-12

Included in Carburetor Gasket Set–Ref. No. 977.
 Included in Valve Gasket Set–Ref. No. 1095.





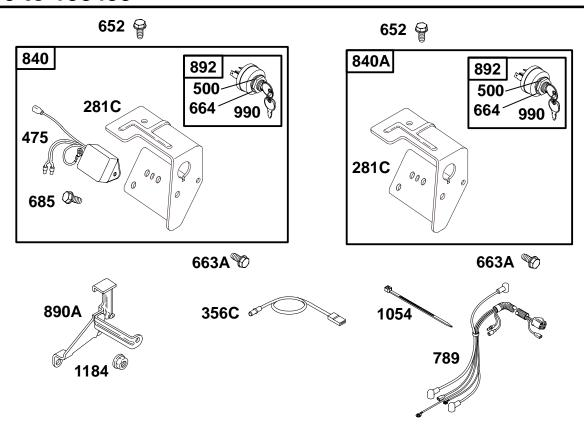
| REF.<br>NO. | PART<br>NO.      | DESCRIPTION   | REF.<br>NO.        | PART<br>NO. | DESCRIPTION  | REF.<br>NO. | PART<br>NO.      | DESCRIPTION  |
|-------------|------------------|---|--------------------|-------------|--|-------------|------------------|--|
| 23<br>23A   | 715429<br>715430 | Flywheel  Note 715598 Flywheel Used on Model Series 138462. Flywheel      | 333                | 715464      | Armature–Magneto Note 715023 Armature– Magneto Used on Type No(s). 0084, 0155, 0284. | 474         | 715255           | Alternator (4 Amp) Used on Type No(s). 0155.  Note 715194 Alternator |
| 237         | 713430           | Used on Type No(s). 0155.  Note 715687 Flywheel Used on Type No(s). 0284. | 334<br>356B<br>455 |             | Screw<br>(Magneto Armature)<br>Stop Wire   | 521<br>729A | 710045<br>710046 | (10 Amp)<br>Used on Type No(s).<br>0284.                             |
| 332         | 710048           | Nut<br>(Flywheel)   |                    |             | Used on Model Series 138462.   | 1084        | 710386           | Terminal Connector   |
| 332A        | 710345           | Nut<br>(Flywheel)   |                    |             |  |             |                  |  |

Included in Carburetor Overhaul Kit–Ref. No. 121.
 Included in Engine Gasket Set–Ref. No. 358.

2111-13

Assemblies include all parts shown in frames. 13

 $<sup>\</sup>blacklozenge$  Included in Carburetor Gasket Set–Ref. No. 977.  $\vartriangle$  Included in Valve Gasket Set–Ref. No. 1095.



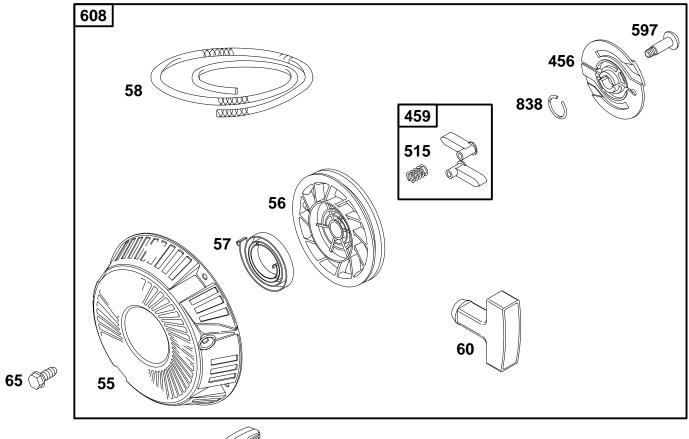
| REF.<br>NO.  | PART<br>NO. | DESCRIPTION  | REF.<br>NO. | PART<br>NO.     | DESCRIPTION                                  | REF.<br>NO.        | PART<br>NO. | DESCRIPTION   |
|--------------|-------------|--|-------------|-----------------|--|--------------------|-------------|---|
| 281C<br>356C |             | Control Panel<br>Stop Wire<br>Used on Type No(s).<br>0284. | 664<br>685  | 93837<br>710089 | (Keyswitch)                                  | 890A<br>892<br>990 | 493625      | Support Bracket<br>Key Switch<br>(Includes Keys)<br>Key Set |
| 475<br>500   |             | Rectifier Washer (Keyswitch)                               | 789<br>840  |                 | Harness–Wiring Panel Kit Used on Type No(s). | 1054<br>1184       |             | Cable Tie   |
| 652          | 710074      | Screw<br>(Support Bracket)                                 | 840A        | 715689          | 0155.<br>Panel Kit                           |                    |             |   |
| 663A         | 710074      | Screw<br>(Control Panel)                                   |             |                 | Used on Type No(s).<br>0284.                 |                    |             |   |
|              |             |  |             |                 |  |                    |             |   |
|              |             |  |             |                 |  |                    |             |   |
|              |             |  |             |                 |  |                    |             |   |
|              |             |  |             |                 |  |                    |             |   |
|              |             |  |             |                 |  |                    |             |   |
|              |             |  |             |                 |  |                    |             |   |
|              |             |  |             |                 |  |                    |             |   |

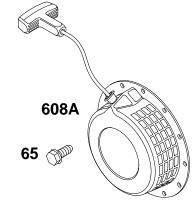
Included in Carburetor Overhaul Kit–Ref. No. 121.
 Included in Engine Gasket Set–Ref. No. 358.

2111-14

Assemblies include all parts shown in frames. 14

 <sup>◆</sup> Included in Carburetor Gasket Set–Ref. No. 977.
 ∆ Included in Valve Gasket Set–Ref. No. 1095.





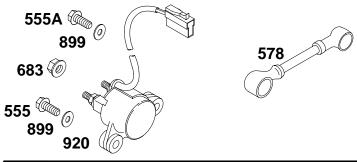
| REF.<br>NO. | PART<br>NO. | DESCRIPTION                                 | REF.<br>NO. | PART<br>NO.      | DESCRIPTION                                   | REF.<br>NO. | PART<br>NO. | DESCRIPTION                      |
|-------------|-------------|---|-------------|------------------|---|-------------|-------------|----------------------------------|
| 55          | 715132      | Rewind Starter<br>Housing                   | 65          | 710074           | Screw<br>(Rewind Starter)                     | 608<br>608A |             | Starter–Rewind<br>Starter–Rewind |
| 56<br>57    |             | Starter Pulley Rewind Starter Spring        | 456<br>459  |                  | Plate–Pawl Friction Pawl–Ratchet              |             |             | Used On Model(s)<br>138462.      |
| 58          | 66574       | Starter Rope<br>(Cut to Required<br>Length) | 515<br>597  | 805953<br>805955 | Spring–Pawl<br>Screw<br>(Pawl Friction Plate) | 838         | 805952      | Ring-Rewind Starter              |
| 60          | 490652      | Starter Rope Grip                           |             |                  |   |             |             |                                  |
|             |             |   |             |                  |   |             |             |                                  |
|             |             |   |             |                  |   |             |             |                                  |

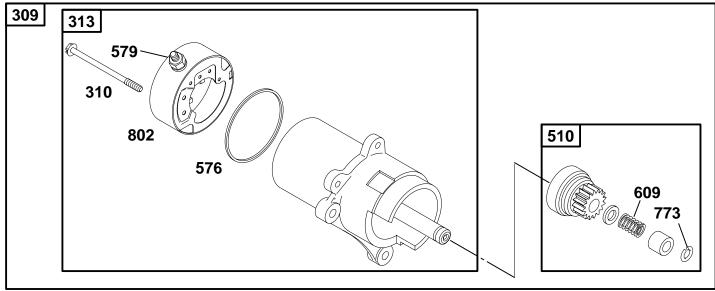
Included in Carburetor Overhaul Kit–Ref. No. 121.
 Included in Engine Gasket Set–Ref. No. 358.

2111-15

Assemblies include all parts shown in frames. 15

 $<sup>\</sup>blacklozenge$  Included in Carburetor Gasket Set–Ref. No. 977.  $\vartriangle$  Included in Valve Gasket Set–Ref. No. 1095.







| 4000 | <b>&gt;</b> |
|------|-------------|
| 1009 |             |

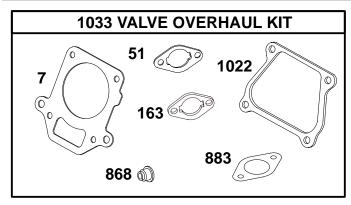
| REF.<br>NO.       | PART<br>NO.      | DESCRIPTION                                       | REF.<br>NO. | PART<br>NO.      | DESCRIPTION                                       | REF.<br>NO. | PART<br>NO. | DESCRIPTION                                      |
|-------------------|------------------|---|-------------|------------------|---|-------------|-------------|--|
| 309<br>310        | 715413<br>710354 | Motor–Starter<br>Screw<br>(Starter Motor)         | 576         | 710610           | O-Ring Seal<br>(Starter Sub<br>Assembly)          | 899<br>920  |             | Washer<br>(Starter Solenoid)<br>Solenoid–Starter |
| 313<br>413        | 715408<br>710081 | Starter Sub Assembly                              | 578<br>579  | 715198<br>710362 | Wire Assembly                                     | 1009        | 710348      | Screw<br>(Starter Motor)                         |
| 510<br>527<br>555 |                  | Drive–Starter<br>Tube Clamp<br>Screw              | 609<br>683  | 710357<br>710362 | Starter Drive Spring<br>Nut<br>(Starter Solenoid) |             |             |  |
| 555A              | 710891           | (Starter Solenoid)<br>Screw<br>(Starter Solenoid) | 773<br>802  |                  | Retainer<br>Cap-End<br>(Includes Brush Set)       |             |             |  |
|                   |                  |   |             |                  |   |             |             |  |
|                   |                  |   |             |                  |   |             |             |  |
|                   |                  |   |             |                  |   |             |             |  |

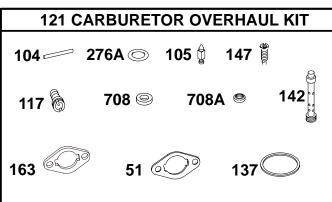
Included in Carburetor Overhaul Kit–Ref. No. 121.
 Included in Engine Gasket Set–Ref. No. 358.

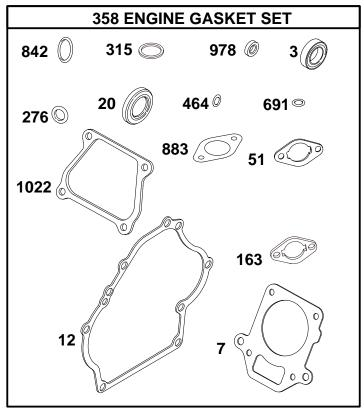
2111-16

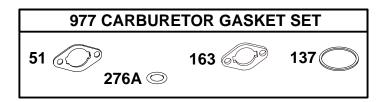
Assemblies include all parts shown in frames. 16

 <sup>◆</sup> Included in Carburetor Gasket Set–Ref. No. 977.
 ∆ Included in Valve Gasket Set–Ref. No. 1095.









| REF.<br>NO. | PART<br>NO.  | DESCRIPTION   | REF.<br>NO. | PART<br>NO.                                | DESCRIPTION   | REF.<br>NO. | PART<br>NO.                                      | DESCRIPTION   |
|-------------|--|---|-------------|--|---|-------------|--|---|
| 12 20       | *\(\triangle^710624\) *\(\triangle^710628\) *\(\triangle^710215\) *\(\triangle^4\) *\(\triangle^710663\) *\(\triangle^710661\) *\(\triangle^710881\) | (Magneto Side) Cylinder Head Gasket Crankcase Gasket Oil Seal (PTO Side) ——Note—— *710788 Oil Seal (PTO Side) Used on Model Series 138462. Intake Gasket Float Hinge Pin Float Needle Valve |             | ●710664<br>●710883<br>●△◆710639<br>★710004 | Pilot Jet<br>Air Cleaner Gasket<br>Sealing Washer<br>Sealing Washer<br>(Sold in Kit Only) | 977<br>978  | *710029 Δ710019 *Δ710082 715485 *710091 *Δ710626 | Dust Seal<br>(Throttle Shaft,<br>Sold in Kit Only)<br>Dust Seal<br>(Choke Shaft,<br>Sold in Kit Only) |

Included in Carburetor Overhaul Kit–Ref. No. 121.
 Included in Engine Gasket Set–Ref. No. 358.

2111-17

Assemblies include all parts shown in frames. 17

 <sup>◆</sup> Included in Carburetor Gasket Set–Ref. No. 977.
 ∆ Included in Valve Gasket Set–Ref. No. 1095.